# H2B – Tapping Hydrogen's Potential: an IEA Hydrogen Perspective

Mary-Rose de Valladares

**Paul Lucchese** 

# **WKO AFCO**

Wien

30 January 2020



# **Outline for Tapping Hydrogen's Potential**

- Strategic advantages of hydrogen
- IEA Hydrogen TCP
- IEA report The Future of Hydrogen
- The Supply Chain/Value Chain; Cost
- Trade



# **Strategic Advantages of Hydrogen**

Hydrogen can play a transformative role as a highly flexible energy carrier during the clean energy transition and in an integrated future multi-sector energy system:

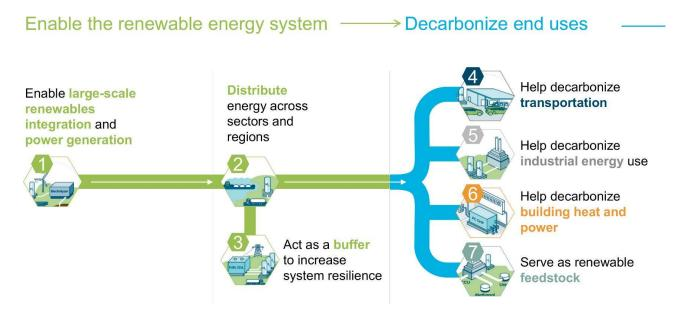
- For Sector coupling as a bridge between different types of energies
- For Storage utilizing electrical energy that would otherwise have been lost
- For Storage enabling use of massive quantities of renewable energy
- For Stability balancing grid and buffering energy system
- For Decarbonization as a building block of all electrofuels
- For Feedstock using captured carbon
- For Certainty avoiding CO2 capture from air

Hydrogen is a fuel, an energy carrier and a building block of all electrofuels (power-to-gas/liquids/fuels or synthetic fuels)



# HYDROGEN - fuel and energy carrier

## Key to support the energy transition



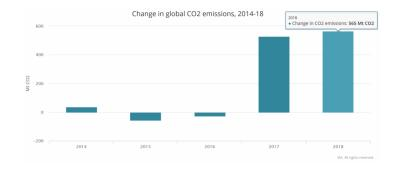
Source: Hydrogen Council

6

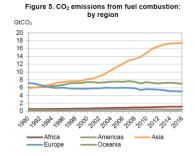


# TODAY: After a 3 year stabilization period, CO2 emissions rising again

#### (Fatih Birol Executive Director IEA)



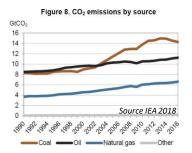




#### Source IEA 2019

Despite impressive growth in Variable Renewables Deployment (1000GW PV+Wind) ... but for < 1 % World final energy consumption





Source Wikipedia, BP Statistical review, Irena Renewables Capacity Statistic 2018

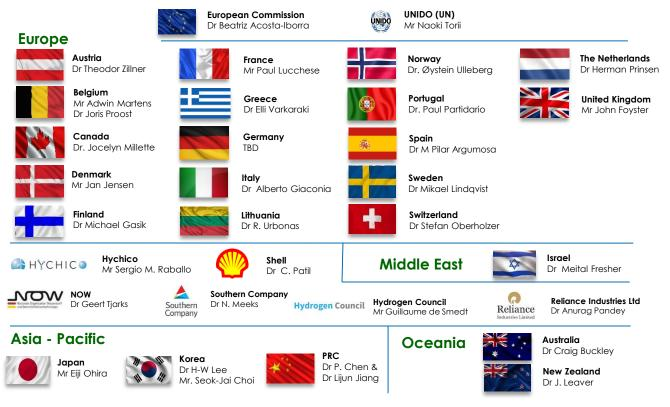


# IEA Hydrogen TCP – Global Hub for Hydrogen R,D&D

Vision – a hydrogen future based on a clean, sustainable energy supply of global proportions that plays a key role in all sectors of the economy Mission – accelerate H2 implementation and utilization to optimize environmental protection, improve energy security and economic development Strategy -Facilitate, coordinate and maintain innovative research, development and demonstration VISION activities through international cooperation and information exchange Collaborative R,D&D Portfolios Production Storage Integrated Systems • Integrated Infrastructure INFORMATIO TECHNICAL DISSEMINATI ON **Analysis Portfolios** H, AWARENESS, UNDERSTANDING & ACCEPTANCE SAFETY MARKET Technical Market Political Decision-making POLICY SUPPORT OUTREACH AND POLITICAL WILL H<sub>2</sub> PRODUCTIO Awareness, Understanding & STORAGE **Assessment (AUA) Portfolios**  Information Dissemination INTEGRATED Safety INTEGRATION H, SYSTEMS IN EXISTING Outreach INFRASTRUCTU RE

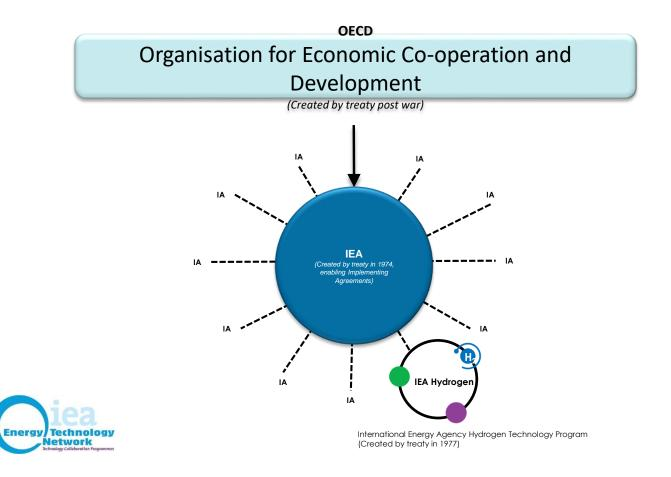


### IEA Hydrogen Members - Executive Committee (January 2020)



### 23 Countries + European Commission + UN + 6 Sponsors (Argentina in accession)







### IEA Hydrogen Strategic Plan 2020-2025 – Overarching Objectives

#### Place special focus on the role of hydrogen as a facilitator for a smart, sustainable energy system based on renewables: Special focus hydrogen as an energy carrier; hydrogen as an energy storage medium; hydrogen as an intermediate for e-fuels and chemicals; hydrogen for smart cities. Elaborate the role of hydrogen in deep decarbonization and sustainability of the energy system for transport, power, Climate heating/cooling and industrial uses, highlighting hydrogen's importance in sector-coupling and energy storage, as well as infrastructure. Sustain the focus on the Hydrogen TCP's core business of R,D&D cooperation on production, storage, infrastructure, Core distribution, and safety—enlarging the spectrum of hydrogen applications. Consolidate reference database and global sector analysis, maintaining a "living document" on technology development and Global analysis learning experiences, including roadmaps and modeling results. Communicate Hydrogen TCP knowledge and results, as well as hydrogen information from governments, industries and Outreach academe to policy-makers, decision-makers, and the greater public. Grow global demand for hydrogen and power to gas, while paying special attention to high-growth economies and Demand and supporting development of a long-distance supply chain and hydrogen trade. trade Hydrogen TCP Position Hydrogen TCP as a hub for international collaboration on hydrogen R,D&D within the IEA Technology Network, as role well as in the greater energy community, while cooperating closely with the new IEA hydrogen initiative. Hydrogen TCP Enlarge Hydrogen TCP expert network and grow Hydrogen TCP membership, thus enhancing resources and capabilities. capacity

#### Overarching Objectives that inform Work Plan for 2020-2025 Term



# **Products & Activities**





### IEA Hydrogen TCP Tasks – 2015-2020 (January 2020)

Created 6 October 1977											
	41 tasks approved in whole or part to date –	pro	duc	tion	is n	nost	fre	que	nt t	ask	topic
NR	NAME	15	16	17	18	19	20	21	22	23	STATUS
28	Large Scale Hydrogen Delivery Infrastructure										completed
29	Distributed and Community Hydrogen (DISCO-H2)										completed
32	H2Based Energy Storage										completed
33	LOCAL H2 Supply For Energy Applications										completed
34	BioH2 for Energy & Environment (Successor to Task 21)										completing
35	Renewable Hydrogen (Super Task)										completing
36	Life Cycle Sustainability Assessment (LCSA) (Successor Task 30)										completed
37	Safety (Successor to Task 31; extended 3 years through 2021)										current
38	Power-to-Hydrogen and Hydrogen to X										current
39	Hydrogen in Marine Transport										current
40	Energy Storage and Conversion based on Hydrogen										current
41	Analysis and modeling – a reference database (likely to become a "standing task")										ST C approved others in definition
i	Successor tasks for renewable electrolysis, photoelectrochemical water- splitting (PEC), and solar thermochemical hydrogen production										in definition
ii	Biological production & conversion of H2 for energy and chemicals (Successor Task 34)										in definition
iii	Hydrogen Export Supply Chains										in definition
iv	Hydrogen Applications In Primary Sectors (agriculture, mining and resource)										in definition
v	Industrial Use of Hydrogen in Middle Income Developing countries										proposed new



### End of Term Report 2015-2020

#	NAME, DATE	FINDINGS/RESULTS, LESSONS LEARNED & SUCCESS STORIES
	Portfolio	PRODUCTS
28	Large-Scale Hydrogen Delivery Infrastructure	FCEVs are technically ready for market; there are no technical barriers to commercialization; no single blueprint for HRS. Market development is bottlenecked, necessitating involvement of all stakeholders.
(2010-2013) H2 Integration in Existing Infrastructure		Final report (late 2015) - Large-Scale Hydrogen Delivery Infrastructure-Final Report Expert Group Task 28, Weeda and Elgowainy.
29	Distributed and Community Hydrogen (DISCO H2) (2010-2016) Integrated H2 Systems and	H2 would be more cost-competitive if more financial value were ascribed to environmental benefits, particularly to climate change mitigation. Homer analysis of techno-economic aspects was performed for each project. Task was seriously disrupted by loss of OA, but rescued by Japan's support of new OA. Task completion is success story, as is development of Market Readiness Level (MRL) template tool.
	Analysis	Final reports (2017) - DISCO H2, Ito; Subtask 3 - Model Concept Development, Ito; Subtask 4 - Replicability and Market Readiness of the Six Case Study Technologies, Gardiner. Created template tool for Market Readiness Levels (MRL). End-of-task workshop.
32	Hydrogen-Based Energy Storage (2013-2018) Storage	World's largest R&D collaboration in H2 storage: 52 experts from 17 Member countries organized in six working groups. Progress with adsorbent-based hydrogen storage; progress with Ni-MH batteries for energy storage as cheaper, safer and simpler than Li-ion batteries (in demo stage); modified Sodium hydride (NaH) shown to be reversible after four cycles. Ferroamp EnergyHub system (using Nilar Ni-MH battery packs) will enter into full-scale production, providing up to 200 kWh energy storage. Case study in efficiency of H2 storage concluded that 28,500 t molten salt could be replaced by 1,100 t MgH2 in Andasol, Spain's concentrated solar thermal energy system. Prolific publication record is success story.
		Final report - Part 1 - final public report organized by working group (in progress); Part 2 (special issue of <i>IIHE</i> ) - Seven papers with 60 affiliations published February 2019. Special issue of <i>Applied Physics, A Springer</i> (April 2016) comprised 8 papers with 66 affiliations. Plus, Task 32 experts published >600 other publications.



### End of Term Report 2015 – 2020 Continued

#	NAME, DATE	FINDINGS/RESULTS, LESSONS LEARNED & SUCCESS STORIES			
	Portfolio	PRODUCTS			
		Final report - Part 1 - final public report organized by working group (in progress); Part 2 (special issue of <i>IJHE</i> ) - Seven papers with 60 affiliations published February 2019. Special issue of <i>Applied Physics, A Springer</i> (April 2016) comprised 8 papers with 66 affiliations. Plus, Task 32 experts published >600 other publications.			
33	Local H2 Supply for Energy Applications (2013-2016) Production, Infrastructure	<ul> <li>80% of participants from industry; created industry electrolyser network. Cooperated with AFC TCP.</li> <li>ELECTROLYZER findings/results - Industrial alkaline and PEM electrolyser systems commercially available in containerized units (ca.10-300 Nm3/h per unit), but capital costs for pressurized water-electrolyser systems in new local supply markets require cost reduction. Reduction in stack cost (42-47% of total) expected with mass manufacturing.</li> <li>REFORMER findings/results - New generation, small-to-medium (ca. 10-300Nm3/hr per unit) reformers demonstrate flexibility in design, scale-up, and dynamics. New RE system concepts using novel reforming and CO2 capture and/or water electrolysis in development, with 75-80% overall system efficiency. H2 supply to FCEVs requires high purity (&gt;99.97%H2). Existing HRS fueling protocols and H2 quality standard are strict, leading to extra costs, but do not represent technical barriers.</li> </ul>			
34	Biological Hydrogen for Energy and Environment (2014-2017) <i>Production</i>	Biohydrogen a viable prospect going forward. Will require consistent direct funding. Key drivers include not only renewable energy demand but also waste treatment, water recovery, and recovery of other valuable resources, such as phosphate. Biohydrogen production from wastes and low-grade biomasses will be important for waste and agro-industry. Progress in both basic and applied biohydrogen production in demonstrating bioH2 production at larger scale in industrial environment. Dark fermentative hydrogen production by integrating extractive technologies is promising.			
		Close to 200 publications from H2 TCP Members Proposed successor task will focus on production and conversion of hydrogen for energy and chemicals.			



### End of Term Report 2015-2020 Continued

#	NAME, DATE	FINDINGS/RESULTS, LESSONS LEARNED & SUCCESS STORIES
	Portfolio	PRODUCTS
35	Renewable Hydrogen (2015-2017) <i>Production</i>	Combined three large and significant research areas previously organized as discrete tasks, into one super task: renewable electrolysis, photo-electrochemical production, and thermochemical production. Built network of technical experts. Collaborated with two other TCPs: AFC and SolarPACES. New world record at NREL – 16% solar to H2 efficiency in PEC water splitting; high-efficiency III-V semiconductors from Germany; and US achievement of 14% solar-to-H2 efficiency in PEC water splitting.
		Final Report - Task 35: Renewable Hydrogen Production. Innovative structure created international network to monitor research.
39	Hydrogen in Marine Applications	Built maritime industry platform - vessels and ports; building "know-how" for sector that is primary means of transportation worldwide (responsible for 90% of all inter-country trade). Supporting development of regulatory framework for hydrogen in the maritime industry.
	(2017-2019) Infrastructure	Three white papers in progress: 1) "Realizing H2 in the maritime - experience and knowledge gaps;" 2) H2 safety, regulations, codes & standards;" 3) "H2 logistics and ports."
40	Energy Storage and	Eight working groups, including new working group on ammonia and reversible liquid carriers.
	Conversion Based on H2	IEA H2 TCP sponsorship of MH Gordon conference.
	(2019-2021) Storage	



# End of Term Report 2015-2020 Continued

#	NAME, DATE	FINDINGS/RESULTS, LESSONS LEARNED & SUCCESS STORIES			
	Portfolio	PRODUCTS			
36	Life Cycle Sustainability Analysis (LCSA)	Developed life-cycle costing framework. LCSA is a convenient methodological solution to evaluate the performance of H2 energy systems. LCSA concludes that different calculations associated with conventional LCC, as well as LCC with externalities, influence levelized cost of H2.			
2015-2018		Final report - Task 36: Life Cycle Sustainability Assessment of Hydrogen Energy Systems.			
38	Power-to- Hydrogen and Hydrogen-to-X 2016-2020	Provided comprehensive assessment of various technical and economic pathways to Power-to-H2 applications in diverse situations as well as the existing legal frameworks. Performed extensive data collection and analysis on techno-economic studies and business cases as well as PtX demonstrations. Regularly held workshops on demonstrations, in conjunction with meetings. Organized WHEC2018 round table "The Role of Hydrogen in Energy Policies" and participated in other WHEC2018 and non-hydrogen conferences. Collaborating with ETSAP project, Task 41c.			
		<b>Three technology briefs</b> : 1) "Electrolysis: what are the investment costs?" 2) "Incentives and Legal Barriers;" 3) "Services to the Grid." Produced several journal articles: "Task Force Electrolyser Data," Proost ( <i>IJHE</i> ); "Energy System Models and Hydrogen," ( <i>Nature Energy</i> ); "Task 38," <i>Research Gate</i> . Three (3) databases: demonstrations; techno-economic analyses; and national legislation.			
41c	Data and Modeling 2020-2023	Subtask 41c – Cooperation with ETSAP (via ETSAP project) – underway. Project aims to better understand and improve modeling of hydrogen, especially within IEA and the IEA network. It is also intended to inform other Task 41 subtasks, providing a sustainable data validation system and enhanced approach to hydrogen modeling. Longer term ambition is to incorporate database as Secretariat function.			



# End of Term Report 2015-2020 Continued

#	NAME, DATE	FINDINGS/RESULTS, LESSONS LEARNED & SUCCESS STORIES
	Portfolio	PRODUCTS
37	Safety 2015-2021	Provided structural and quantitative contributions, including testbed, to HyRam quantitative risk assessment (QRA) platform in dedicated subtask. Held European workshop back-to- back with ICHS. Supported Sponsor Member HySafe on ICHS conferences. Launched <i>Hydrogen Safety Journal</i> .
		HyRam QRA tool kit; Hydrogen Safety Journal; 2 joint publications in peer-reviewed journal, Process Safety and Environmental Protection.



# Over the past five years the Landscape for Hydrogen has changed; momentum has accelerated dramatically in the last two years


## **World Governments**

- 2015 COP21 Paris Agreement
- 2017 Japanese Prime Minister announces Japan's intent to become world's first hydrogen society
- 2018 Hydrogen adopted as 8<sup>th</sup> MISSION INNOVATION Challenge in May
- 2018 European Ministries Linz Declaration on Hydrogen in September
- 2018 IPCC Special Report on Global Warming of 1.5° C in October; hydrogen workshop in October
- 2018 Japan makes voluntary contribution to IEA for preparation of G20 Report on Hydrogen to be delivered June 2019 at G20 Meeting

The Future of

- 2018 First Hydrogen Ministerial Meeting in Japan in October produces "Tokyo Statement"
- 2019 FCH2JU Study Hydrogen Roadmap Europe published in February
- 2019 Delivery of IEA Hydrogen Report The Future of Hydrogen at G20 Meeting in June
- 2019 2<sup>nd</sup> Hydrogen Ministerial Meeting September





Geo





# **Multi-lateral Discussions on Energy**

#### **Energy Ministerial Meeting:**

- G7 (1976) and G20(1999) Energy Ministerial meetings>> input for G7/G20 meetings
- Clean Energy Ministerial (2010, CEM, 28 countries 9 initiatives) and Mission Innovation (2015, 24 countries, 8 challenges) meetings
- IEA Ministerial meeting (1976): European Countries, NorthAmerica(*Mexico*), Chile, Japan, Korea, Australia, New Zealand, Turkey, Associate and partners countries (Chine, Inde, Argentina, Russie, Brazil, Indonesia, South Africa, Thailand, Morocco, Singapore...)

#### International organizations

- OECD (1945)and IEA(1974), ITF (2006), AEN (1958)
- IRENA (2009)
- REN 21(2005, UNEP secretariat)
- United Nations(1945), UNIDO(1967), PNUE (1972), World Economic Forum(Davos) (1971)
- Plus private organization: World Energy Council(1923), WBCSD(1991), Energy Breakthrough Coalition(2015)...
- Thematic Initiative (GBEP, CSLF, IPHE, REEP, H2 ministerial meeting) and Initiative from CEM, COP21(MI, ISA...)



IEA 2019, all rights reserved

#### IEA has a leading role in the international

#### energy landscape

- -EBC Energy Business Council, EVI, E4, SDG
- -CETP programme
- -Official secretariat for Clean Energy Ministerial,
- -Strong cooperation with Mission Innovation
- -Collaboration with IRENA, REN21

"the IEA's unique positioning as the only organization that covers the full energy mix, enabling a holistic perspective on developments and their implications at a time when the global energy system is transforming rapidly, with implications both in the medium and long term on energy security"







# **Markets and Infrastructure**

- 380+ Hydrogen Refueling Stations (HRS) are open to public or fleets worldwide; approximately 6,500 FCEVs have been sold;
- Electrolysers are available in small and large (MW scale) sizes;
- Hydrogen applications are proliferating for industry, mobility, stationary, "smart grid," intermediates, and electrofuels/synfuels
- Larger demonstrations and serious debates about "green" hydrogen and "origin" are mainstream;
- Sector coupling and system integration are now recognized as critical to the future energy system; and
- Hydrogen scale-up is a focus everywhere.



# TRENDS: Industry and Markets for flexible, versatile Hydrogen!

#### Passenger Cars & Fleets



Toyota Honda Hyundai Hyundai Mirai Clarity Tucson Genesis

- Japanese vehicle production increases dramatically.
- FCEV registration is now being tracked in California.
- Norway anticipates application of FCEVs incentives similar to BEVs.

Buses



- UC Transit in Oakland, CA, USA largest fleet in North America, with 12 fuel cell buses.
- Foshan and Yunfu \$17 million order for 300 fuel cell buses.
- European Union Coordination a national Call for order in progress for a 1000 FC Buses
- South Korea planning to replace 27,000 CNG buses with FC buses by 2030.

#### **Heavy Duty Trucks**



Nikola Motor Company H2 powered long range tractor trailer

#### **Logistics Vehicles**



UPS - first hydrogen fuel cell electric class 6 delivery van. 17 vans in the U.S. by year end



Toyota a heavy duty drayage vehicle (class 8), Amazon buying \$70 million of fuel-cell forklifts.

#### **Light Rail Trains**



In 2017, Alstom unveiled its Coradia iLint, which will replace diesel trains in the extensive, un-electrified sections of rail in Germany.



Hydrogen-powered Drone

Fuel cell technologies power

drones varied applications from

lightweight Hycopter to larger

military based applications like

HY4 Hydrogen Fuel Cell Electric

Aircraft, World's first 4 seater H2

the Boeing Insitu's ScanEagle

drone.

plane.





90% of all trade is by ship. Maritime tourism is huge global industry.




The **Red and White Ferry Company** and **Sandia National Laboratory** have teamed up on a feasibility study for designing, building and operating a high-speed hydrogen fuel cell powered passenger ferry and refueling





# IEA: key recommendations to scale up hydrogen

- 1. Establish a role for hydrogen in long-term energy strategies.
- 2. Stimulate commercial demand for clean hydrogen.
- 3. Address investment risks of first-movers.
- 4. Support R&D to bring down costs.
- Eliminate unnecessary regulatory barriers and harmonise standards.
- 6. Engage internationally and track progress.
- 7. Focus on four key opportunities to further increase momentum over the next decade.






# IEA: four near-term opportunities to boost hydrogen on the path towards its clean, widespread use

- 1. Make industrial ports the nerve centres for scaling up the use of clean hydrogen.
- 2. Build on existing infrastructure, such as millions of kilometres of natural gas pipelines/grids.
- 3. Expand hydrogen in transport through fleets, freight and corridors.
- 4. Launch the hydrogen trade's first international shipping routes.

The Future of Hydrogen: G20 Report Released mid-June at G20 in Japan





# IEA: 4 opportunities for scale up (Future of Hydrogen)





# **Other Important and relevant IEA reports**

- Offshore Wind October 2019
- World Energy Outlook 2018 article on hydrogen
- Energy Technology Perspectives

IEA Hydrogen report

Global Trends and Outlook for Hydrogen

http://ieahydrogen.org/pdfs/Global-Outlook-and-Trends-for-Hydrogen\_WEB.aspx



# SUPPLY CHAIN: H2 Production & Pathways - Today & Tomorrow

# From Fossil Fuel –Natural Gas Reforming and Coal

Steam Methane Reforming (SMR) Partial Oxidation (POX) Auto Thermal Reforming (ATR) NG with (with CCS) Coal Gasification (with CCS)

#### From Renewables – Conventional

Solar (PV &Concentrated Solar) Wind

**Biomass gasification** 

#### From Renewables -

#### Advanced

Advanced Electrolysis Photoelectrochemical (PEC) Solar Thermochemical (STCH)

#### From Nuclear

#### **From Water Electrolysis**

#### Conventional

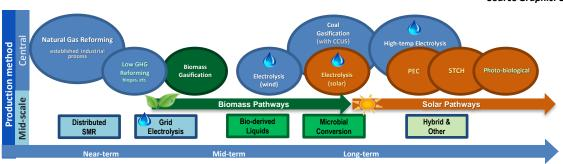
100 years of experience

#### Advanced

۵

Electrolysers available in small and large sizes (now in MWs!) Electrolysers available in low and high temperature technologies:

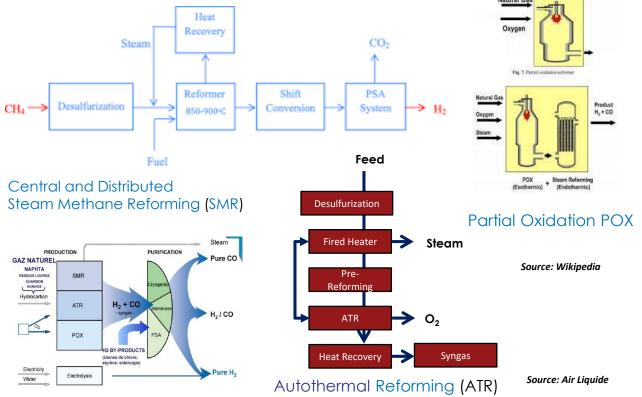
- Low alkaline and polymer electrolyte membrane (PEM)
- High solid oxide electrolyser (SOEC)





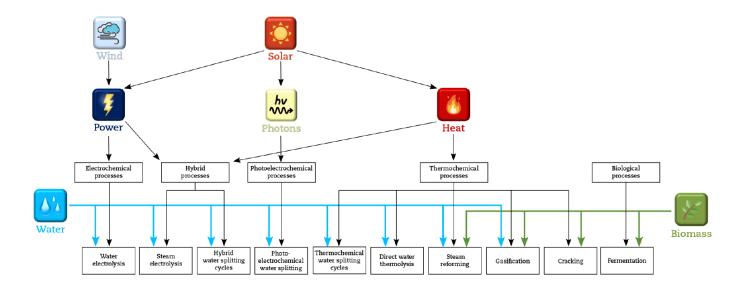
Source Graphic: US DOE/EERE

# SUPPLY CHAIN: Production - Natural Gas Reforming Today -Tomorrow with CCS





# **TOMORROW:** Green hydrogen production: electrolysis and beyond!

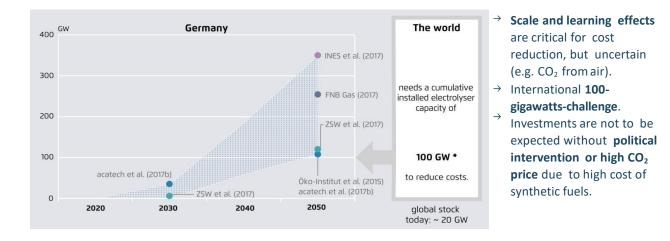


Source: Definition of IEA Hydrogen Task 35 Successor webinar, Turchetti and Della Pietra



# SUPPLY/VALUE CHAIN: Electrolyser becoming a Key Technology TODAY for energy transition in scale-up challenge TOMORROW





Own illustration based on Frontier Economics (2018) and others



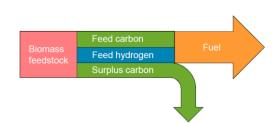
### **TOMORROW: « Green Hydrogen inside » designer fuels**

Electro fuels: a broad definition

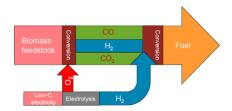
	Without carbon	Containing carbon
Gaseous	Hydrogen gas (H <sub>2</sub> )	Methane (CH <sub>4</sub> )
Liquids	Ammonia (NH <sub>3</sub> )	Alcohols (C <sub>x</sub> H <sub>y</sub> OH) Hydrocarbons (C <sub>x</sub> H <sub>y</sub> )

Biofuels and hydrogen synergies

iea

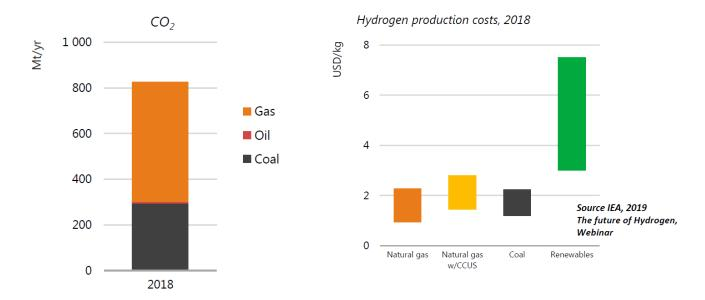


There is a great diversity of options for electro fuels, all based on hydrogen, which may correspond to different needs and uses





### Hydrogen costs today



Virtually all hydrogen today is produced using fossil fuels, as a result of favourable economics



### VALUE CHAIN: Production - PV has come down the cost curve and now there is offshore wind *Offshore Wind Outlook 2019 - TODAY*

- Standalone IEA report on Offshore Wind released October 25, 2019
- EC has designated wind as key component of long-term strategy for reaching carbon neutrality by 2050
- Current offshore installed capacity in Europe is ~20 GW. Scenarios point to deployment of 450 GW of offshore power
- In 2019, Denmark added 407 GW capacity to its North Sea wind park
- Poised to become a \$1 trillion industry







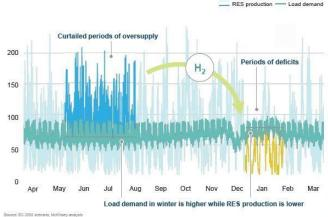
# Supply Chain: Massive and low cost Hydrogen production from Renewables in some areas – *TODAY*!



The declining costs of solar PV and wind could make them a low-cost source for hydrogen production in regions with favourable resource conditions.



# **SUPPLY/VALUE CHAIN:** hydrogen could absorb excess electricity from variable renewables for storage – TODAY AND TOMORROW



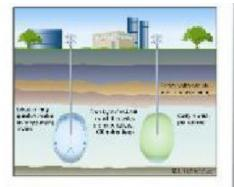
28 000 28 000 15 000 15 000 10 000 15 00000 15 000 15 000 15 000 15 000 15 000 15 000 15 000 15 000 15 0000

Période du 13 au 26 août 2012 en Allemagne



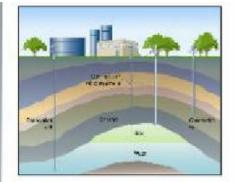
### Hydrogen Storage – Short, Mid, Long Term and Seasonal

(options include underground storage in salt caverns, depleted gas reservoirs)



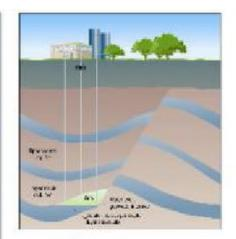
### Salt Caverns

 Salt caverns are solution mined cavities within either salt domes or bedded salts that do not match reservoir volume capacity.



### Depleted Oil/Gas Reservoirs

 Depleted reservoirs are proven gas reservoirs that are easy to develop and operate due to existing infrastructure.



### Aquifers

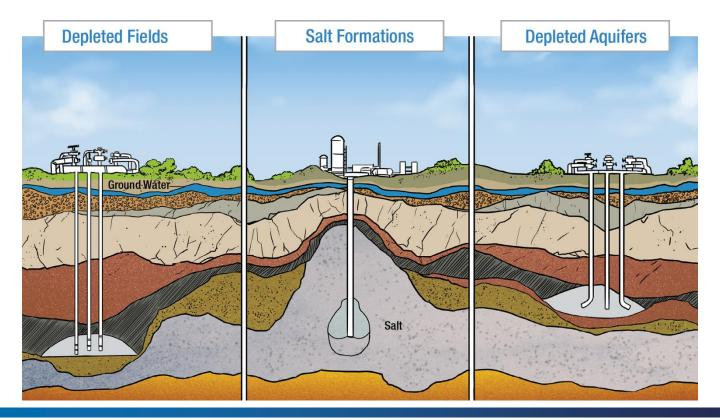
 Aquifers are similar in geology to depleted reservoirs, but have not been proven to trap gas and must be developed.

Researchgate. net: Figure 4- uploaded by Susan M. Schoe



# Hydrogen Storage – Short, Mid, Long Term and Seasonal

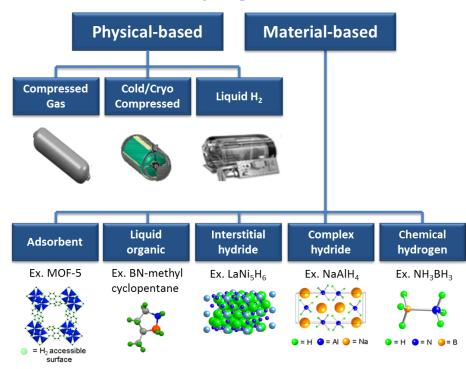
(options include underground storage in salt caverns, depleted gas reservoirs)





### Hydrogen Storage – smaller scale options

### How is hydrogen stored?

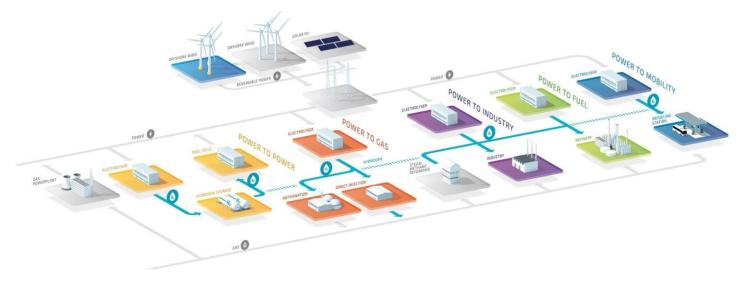


Energy.gov: Fuel Cell Technology Office, DOE



#### **SUPPLY CHAIN: Transmission and Delivery - tomorrow**

## For Power to Hydrogen, start with renewable electricity



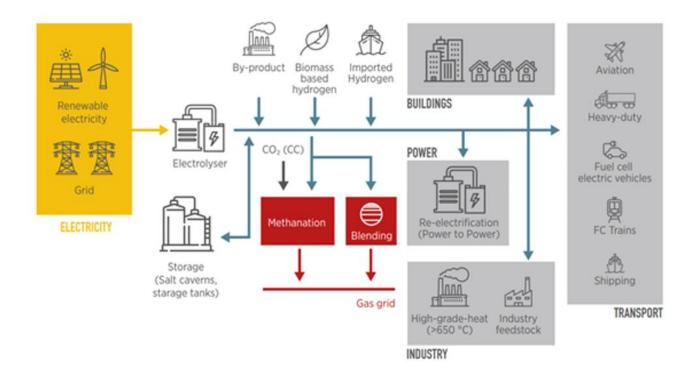


Workshop: "The future of e-Fuels in Europe" | Herentals, BE | 27.08.2018



#### SUPPLY CHAIN: Electrofuels via Power to gas/liquids/fuels or Synthetic fuels from carbon-

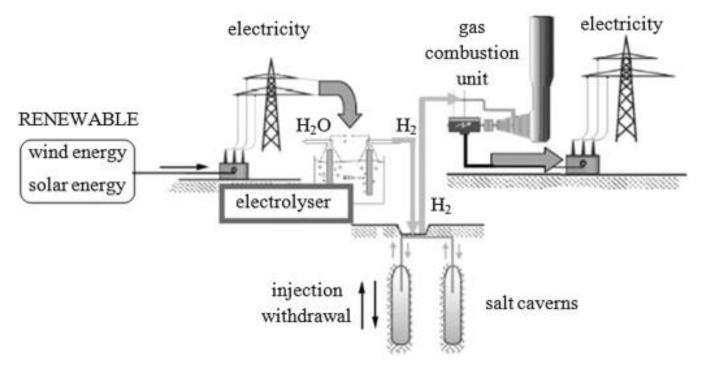
based fuels <u>https://theconversation.com/el-hidrogeno-clave-para-gestionar-las-redes-electricas-del-futuro-120837</u> - TOMORROW





## Hydrogen Storage – Short, Mid, Long Term and Seasonal

(options include underground storage in salt caverns, depleted gas reservoirs)



Author: Ahmet Ozarslan Publication: International Journal of Hydrogen E



#### Task 38 Brief - http://ieahydrogen.org/pdfs/Brief-ElyData\_final.aspx

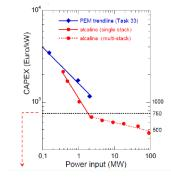
#### Electrolysis: What are the investment costs? State of the art and outlook.

Authors: Joris Proost, Sayed Saba, Martin Müller, Martin Robinius, Detlef Stolten

**Topic:** Power-to-Hydrogen is the first step of any PtX pathway. Beyond the cost of electricity, the investment costs of the process weighs on the hydrogen production cost, especially at low load rates, which can be characteristic of direct coupling with renewables. Investment costs are investigated in Task 38, in the Task Force "Electrolyser data".



- For alkaline systems CAPEX of 750 €/kW is reachable today for a single stack of 2 MW.
- For PEM, such CAPEX should become within reach for 5 MW systems, but currently still require the use of multistack systems.
- CAPEX value below 400€/kW have been projected for alkaline systems, but this will require further upscaling up to 100 MW.



(left) and alkaline (right) electrolysers.

Fig. 1 CAPEX data for both PEM and alkaline electrolysers, plotted as a function of the power input. Data for alkaline systems are based on a single stack of 2.13 MW conside-ring 230 cells, 2.6m<sup>2</sup> size. Note that change in slope for alkaline electrolysers corres-ponds to the use of multistack systems. [1]

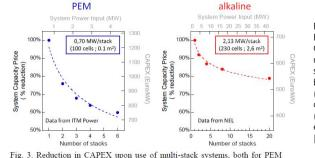
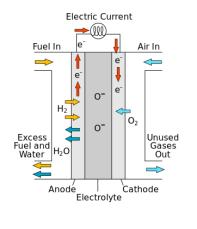
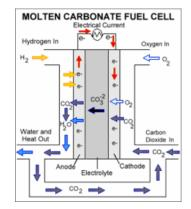


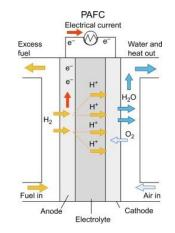
Fig. 2 Reduction in CAPEX upon use of multistack systems, both for PEM (left) and alkaline (right) electrolysers. [1]

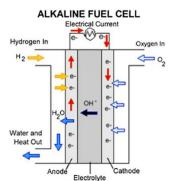


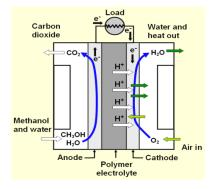


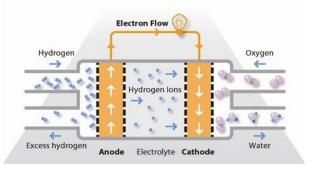
#### Hydrogen Fuel Cells – Conversion for End Use









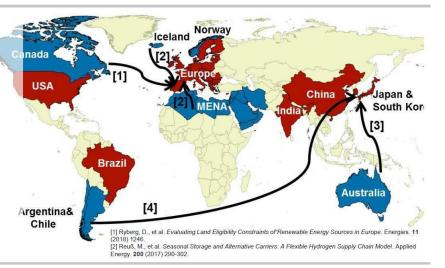




## A new and emergent topic: international trade for hydrogen What could be the new trade routes for hydrogen

#### Renewable hydrogen production – Global perspective

- Due to location boundaries Germany will have the demand for energy import
- High potentials for RE offer the opportunity for green PtX with competitive prizes
- Enable regions to be self-sufficient in energy and potentially chemical feedstocks
- → Global transport infrastructure
- PtX offers the opportunity of versatile, scalable, intelligent and flexible system integration with high shares of RE





10/17/2018

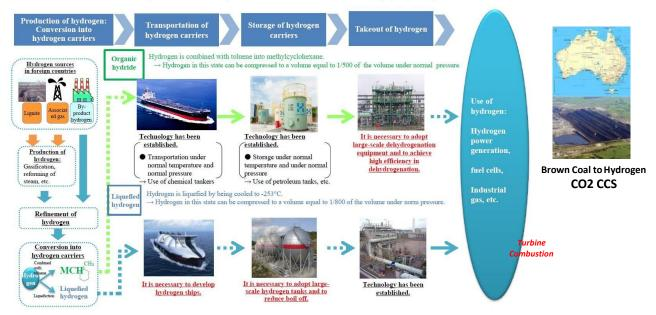
Dr. Klaus Bonhoff I NOW GmbH

=



# **SUPPLY CHAIN:** Transmission and Delivery - Japanese scheme to import H2 from different countries - TOMORROW

#### Establishing an Inexpensive, Stable Supply System



Source: Japanese METI/NEDO



#### Thank you from IEA Hydrogen

#### A premier global resource for technical expertise in H2 RD&D



#### Contact:

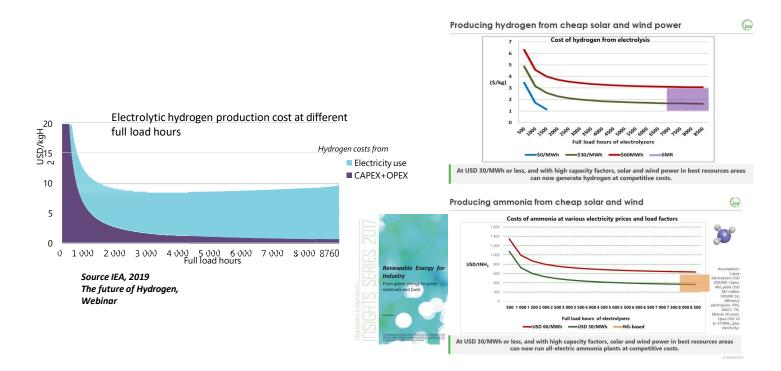
Paul Lucchese IEA H2 Hydrogen Chairman Paul.lucchese@capenergies.fr

Mary-Rose de Valladares IEA Hydrogen General Manager <u>mvalladares@ieahia.org</u> +1 301 634 7423



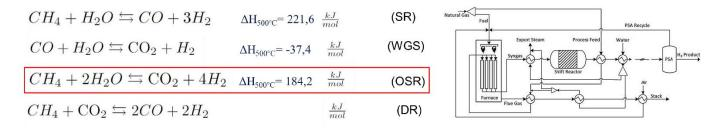


#### **TODAY: Optimal cost versus duration**





#### Steam methane reforming

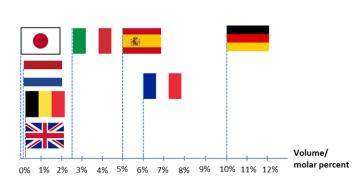


### **Conventional process:**

- Carried out in externally heated (furnace) tubular reactors
- Operating conditions: T = 700-900  $^{\circ}$  C; P = 10-40 bar; S/C = 3-6
- Downstream of the reformer 1 or 2 WGS reactor(s) (500-600° C)
- About 12 t of CO2 per t of H2
  - From the chemical reaction
  - From combustion

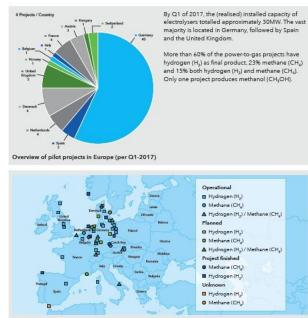


## TODAY: H2 in grid > 20 demonstration projects around the world TOMORROW: in the grid serving the energy system



Source Hylaw Project FCH JU

% Hydrogen in NG Grid permitted



Power-to-gas (demonstration) projects in Europe; Source: European Power to Gas Platform website28

In most of the projects the produced gas finds its destination in the natural gas network (33%). The transport sector and power generation as end users are targeted in 25% of the projects. One single project delivers gas to an industrial user.

Source: IEA Hydrogen Task 38




## **TODAY: Photoelectrochemical Highlights**

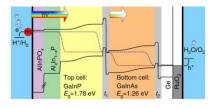
## High efficiency III-V semiconductors from NREL achieve a 16% solar to hydrogen efficiency in PEC water splitting.

A new world record for systems with at least 1 semiconductor-liquid junction.

Young, Deutsch, et al. Under Review at Nature Energy

High efficiency III-V semiconductors from International Collaboration (Germany and USA), achieve a 14% solar to hydrogen efficiency in PEC water splitting. NEW WORLD RECORD



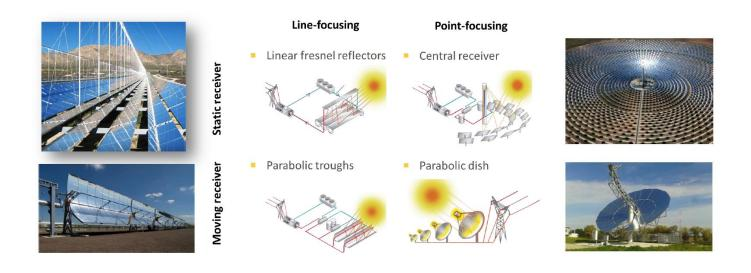


May, M. M. et al.. Nat. Commun. 6:8286 doi: 10.1038/ncomms9286 (2015).

IEA Hydrogen Technology Collaboration Programme ExCo Oslo Meeting February 2017



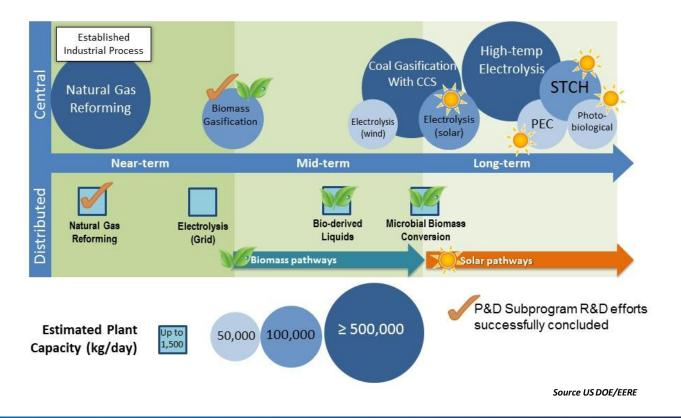
#### **Concentrating solar thermal (CST)**



Source: Definition of IEA H2 Task 35 Successor webinar, Turchetti and Della Pietra



#### **Perspectives for Hydrogen production**





#### Task 38 Brief – continued <a href="http://ieahydrogen.org/pdfs/Brief-ElyData\_final.aspx">http://ieahydrogen.org/pdfs/Brief-ElyData\_final.aspx</a>

#### KEY FINDINGS (continued)

#### Methodology

• This work results from the analysis of data provided by the electrolyser manufacturers members of Task 38 [1], and from the data published in the literature in the last 30 years [2].

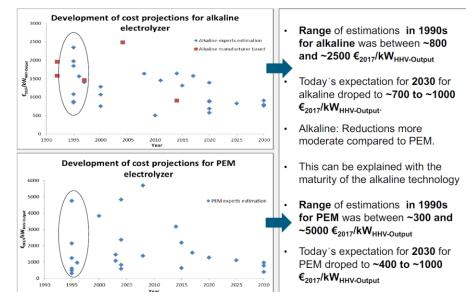


Fig. 3 Cost projections in the near to long term, for alkaline and PEM electrolysers [2]



#### Task 38 Brief – continued - http://ieahydrogen.org/pdfs/Brief-ElyData\_final.aspx

#### References

- [1] J. Proost, *State-of-the-art CAPEX data for water electrolysers, and their impact on renewable hydrogen price settings,* Euro-pean Fuel Cell conference & exhibition (EFC17), Naples, Italy, December 12-15, 2017. Oral Communication.
- [2] S. M. Saba, M. Müller, M. Robinius, D. Stolten, *The investment costs of electrolysis—A comparison of cost studies from the past 30 years*, Int J Hydrogen Energ 43(2018) 1209-1223.

#### Task 38 info:

Entitled: "Power-to-Hydrogen and Hydrogen-to-X: System Analysis of the techno-economic, legal and regulatory conditions", it is a Task dedicated to examine hydrogen as a key energy carrier for a sustainable and smart energy system. The "Power-to-hydrogen" concept means that hydrogen is produced via electrolysis. Electricity supply can be either grid, off-grid or mixed systems. "Hydrogen-to-X" implies that the hydrogen supply concerns a large portfolio of uses: transport natural gas grid, re-electrification through hydrogen turbines or fuel cells, general business of merchant hydrogen for energy or industry, ancillary services or grid services.

The general objectives of the Task are i/ to provide a comprehensive understanding of the various technical and economic pathways for power-to-hydrogen applications in diverse situations; ii/ to provide a comprehensive assessment of existing legal frameworks; and iii/ to present business developers and policy makers with general guidelines and recommendations that enhance hydrogen system deployment in energy markets. A final objective will be to develop hydrogen visibility as a key energy carrier for a sustainable and smart energy system.

**Over 50 experts from 17 countries are involved in this Task** which is coordinated by the French CEA/I-tésé, supported by the French ADEME. Participating IEA HIA ExCo Members are: Australia, Belgium, European Commission, France, Germany, Japan, The Netherlands, New Zealand, Norway, Shell, Southern Company, Spain, Sweden, United Kingdom, and the United States.

